

Facility usage guide



Please be sure to check

About Noiro noshima

(location) 889-2301

4950-1 Nishimata, Uchiumi, Miyazaki City, Miyazaki Prefecture [Noiro noshima]

As this is a vacation rental, we rent out the building, garden, and all incidental facilities on the premises on a nightly basis. Guests are responsible for all maintenance of their rooms during their stay, and when checking out, please return the room to the same condition as when you arrived.

A one-story building that can accommodate up to 10 people. We have two floors that can accommodate up to 8 people.

[Room usage hours] Check-in 15:00 \sim Check out until 10:00

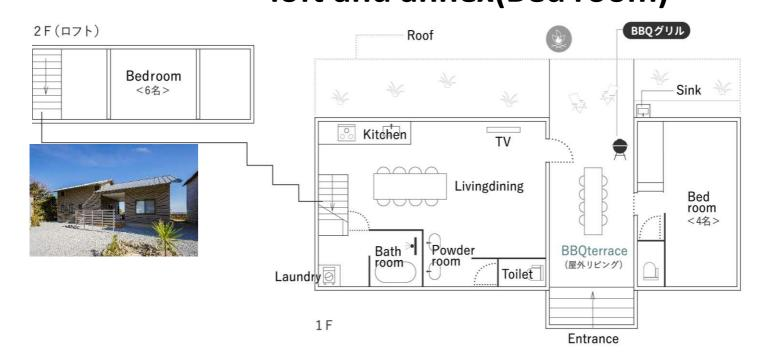
[Check-in reception location]
Miyazaki Shirahama Campsite 6600-1 Kamishirahama, Oriosako, Miyazaki City,
Miyazaki Prefecture 889-2164

Please contact us in advance if your arrival time is after 5p.m.

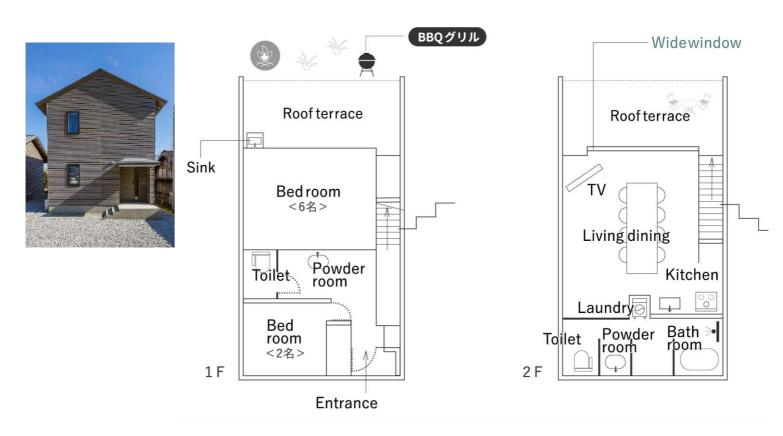
Check-in is possible from 1p.m, but you can only enter Noiro after 3p.m.

Facility layout

noiro_1 one-story house loft and annex(Bed room)



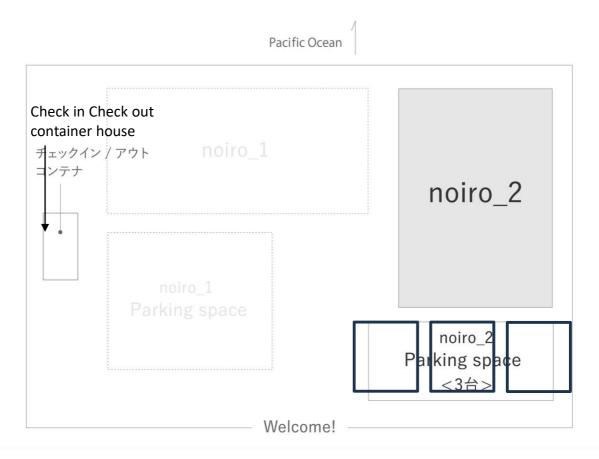
noiro_2 2 stories



Parking

Please park third and subsequent vehicles in parallel.

noiro 1 can park 4 cars



noiro 2 can park 3 cars

Noiro house rules

- 1: Only the people (number of people) who applied at the time of reservation can enter. At the reception camera Our facility staff will confirm the number of people and confirm the number of people who applied. If there are too many cases, the contract will be canceled as a breach of contract and you will be asked to leave the facility immediately. Please take note.
- 2: Guests are responsible for managing their rooms during their stay, and are responsible for check-in and check-out. When you leave the room, please return to the same condition as when you left the room.
- 3: Please separate all garbage.
- 4: This facility does not allow pets. By any chance, we have confirmed that you have been brought in. If this happens, we will charge you 40,000 to 200,000 yen (actual cost) as a cleaning fee. Thank you for your understanding.
- 5: In principle, fireworks (launched fireworks, hand-held fireworks) are prohibited. BBQs and bonfires may only be used in designated areas. The terrace can be used until 20:00.
- 6: Please refrain from eating, drinking, or having parties outside after 8:00 pm (8:00 pm) as this may cause a nuisance to the neighbors. If there are complaints from neighbors, the police may be called.
- 7: Smoking, including electronic cigarettes, is strictly prohibited inside the building. Littering is also strictly prohibited. Also, please ensure that the cigarette butts are extinguished before placing them in the designated outdoor ashtray. If smoking is confirmed in the building, the cleaning fee will be 40,000 yen to 200,000 yen. We will charge you ¥200 (actual cost). 8: Up to 4 cars can be parked in noiro_1, and up to 3 cars can be parked in noiro_2. Under no circumstances may you park on public roads or on neighboring property.
- 9: If you fail to comply with the house rules and terms of use, you will be charged a penalty and repair/compensation costs. Please note that depending on the usage situation, you may be asked to leave the facility immediately.

Flow from reservation to the day of the event

The check-in reception location is "Miyazaki Shirahama Campsite" (10 minutes by car from Noiro). Please check the process from reservation.



1Online reservation and payment from the WEB

2On the day, check-in reception at Miyazaki Shirahama Campsite

Noiro Noshima requires a password key to enter. Please check in at Miyazaki Shirahama Campsite, which is a 10-minute drive from noiro, and we will provide you with a PIN.



Miyazaki Shirahama Campsite 889-2164 6600-1 shirahama, Oryuzako, Miyazaki City, Miyazaki Prefecture

Check-in reception hours 1p.m. to 5p.m. Noiro entry time: 3p.m.~


Please contact us in advance if you will arrive at reception after 5p.m.

Guests who have time to enter the room can buy food or enjoy sightseeing in Aoshima and the surrounding area.

^{*}Noiro Noshima is a facility operated by Miyazaki Shirahama Campground.


^{*}According to the Accommodation Business Act, face-to-face verification of the identity of the guest is required, so please complete the procedure at the campsite counter.

^{*}Check-in is possible from 1p.m, but you can only enter the noiro room after 3p.m.



3Arrive at noiro

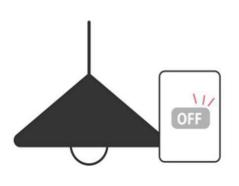
Once you have checked in at Miyazaki Shirahama Campsite, you can enter the room after 3pm. Enter the key number on the numeric keypad on the door of the building you reserved to unlock it. Enjoy noiro with your own unique style.



About the key

noiro is a PIN push type key. Please lock/unlock wi th the PIN number issued after registering at the c ampsite. (Number valid only during the reservation period)

This is the number you will use when entering and exiting during your stay! Please handle the key number with care and responsibility.



About checkout

No check-out procedure is required. When leaving the room, please turn off the lights and appliances in the building and lock the door.

お部屋の鍵の操作について

Door lock operating instructions



開け方 How to open the door.

- ① マークを1回押す Press this mark once
- ② PINコード(数字4ケタ)+Eを入力 Enter PIN code 4 numbers, and press "E"at the end.

閉め方 How to lock the door.

① マークを1回長押し Long press this mark,only.

くご利用上のお願い>

画面は強く押さずとも反応します 優しくタッチしてください。 外出の際は必ず施錠してください。

Please do not apply strong force. Please be sure to lock the door when you go out.

How to separate garbage

Please separate into the following three types.













Plastic Container/Tray Packaging film and label

This mark is plastic ⇒



Please wash it clean









Remove the cap and label from the plastic bottle and throw it away in 2.

Items that cannot be picked up, please take them home

Styrofoam, incombustibles Broken tools, knives, dangerous goods, batteries



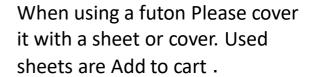


noiro__1

◆Bedroom 1 loft 5 futons



Bedroom 2 annex5 futons







The second bedroom key is in the living room in front of the TV. Please lock the door when you leave.






noiro__2

◆Bedroom 1 6 futons





◆Bedroom 2 2 beds



When using a futon Please cover it with a sheet or cover. Used sheets are Add to cart.



Kitchen



IH stove, cooking utensils, tableware, etc. are available for use. After use, please wash it and return it to its original place.

- Cooking utensils (basic ones available) Items provided: IH stove / refrigerator / oven range / toaster / rice cooker / electric kettle / pots and frying pans / multi-hot plate / coffee hand drip set / basic cooking utensils (no seasonings) / kitchen scissors / Saran wrap / Aluminum foil / Tableware / Cutlery / Glasses / Cups / Wine opener / Children's tableware and cutlery / Dish detergent / Sponge / Kitchen paper
- Seasonings: For hygiene reasons, we generally do not provide them. necessary seasonings.

Only oil, salt, pepper and soy sauce are available.

When using the dishwasher, please use the special detergent.
When you press the operation button on the water heater remote control, hot water comes out.

Please bring the



Kitchen



IH stove, cooking utensils, tableware, etc. are available for use. After use, please wash it and return it to its original place.

- Cooking utensils (basic ones available) Items provided: IH stove / refrigerator / oven range / toaster / rice cooker / electric kettle / pots and frying pans / multi-hot plate / coffee hand drip set / basic cooking utensils (no seasonings) / kitchen scissors / Saran wrap / Aluminum foil / Tableware / Cutlery / Glasses / Cups / Wine opener / Children's tableware and cutlery / Dish detergent / Sponge / Kitchen paper
- Seasonings: For hygiene reasons, we generally do not provide them. Please bring the necessary seasonings.

Only oil, salt, pepper and soy sauce are available.

When using the dishwasher, please use the special detergent.
When you press the operation button on the water heater remote control, hot water comes out.



Bath/Laundry

Free amenities

Shampoo / conditioner / body soap / face wash / foaming net / toothbrush / razor / comb / body towel /Hairdryer/towel



*Nightwear is not provided.





Please feel free to use what is provided. We have laundry detergent.

Hot water equipment

When using hot water from the bath or kitchen, Please turn on the hot water supply equipment and use it.

If you don't turn on the power, you won't get hot water.



No smoking



Smoking, including e-cigarettes, is completely prohibited inside the building. Littering is also strictly prohibited. Also, please make sure that the cigarette butts are extinguished and dispose of them in the designated outdoor ashtray. If smoking is found in the building, we will charge a cleaning fee of 40,000 to 200,000 yen (actual cost).

Smoking is allowed in the outdoor on-site spaces, but please dispose of your own cigarette butts.

No pets allowed

This facility does not allow pets. In the unlikely event that someone is brought in, we will charge a cleaning fee of 40,000 yen to 200,000 yen (actual cost).

Internet TV



The TV in the HOTEL is Internet TV.

Please note That terrestrial and commercial broadcast programs will not be displayed.







You can view applications such as Hulu, NHK+,Tver

Bonfire

Be sure to do this at the designated location.

For both noiro-1 and noiro-2, please use the bonfire space surrounded by bricks in each garden. It is prohibited on the lawn.



firewood storage



Firewood is placed on the rack between noiro 1 and 2. Please feel free to use it.

Please leave the ashes behind after use.

Bonfire usage time is until 8p.m.

BBQ

noiro-1




kitchenware weber Q3200 gas grill

- *Please use it in a fixed position on the terrace.
- *Tongs are available in the kitchen.

Items to be prepared by the customer Ingredients and drinks needed for barbecue

noiro-1 BBQ terrace





The terrace can be used until 8p.m.

How to ignite



1 Turn the gas regulator Open



20pen the gas valve



gas stove button ignition button 5



- (3) Press and hold the two stove buttons on the right side and turn them to the left to release the gas.
- 4 Immediately after releasing the gas, press the left ignition button \neq to ignite it.
- *Constantly check for gas leaks
- *After use, close the gas valve and close the regulator.

- Please be sure to clean after use.
- (1) Remove the grill net and clean it (with the provided metal scrubber)
- ② Wipe the whole area (use the provided cloth \rightarrow to burnable garbage)
- 3 Dispose of the silver tray inside the door (please put it in a disposal bag)
- **4** Put the cover on and cleaning is complete.





3





BBQ

noiro-2



kitchenware weber Q3200 gas grill

- *Please use it in a fixed position on the terrace.
- *Tongs are available in the kitchen.

Items to be prepared by the customer Ingredients and drinks needed for barbecue

noiro-2 BBQ terrace





The terrace can be used until 8p.m.

How to ignite

Fill the saucer on the stove with water up to the line.

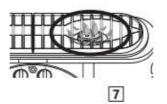
How to ignite

1. Press the appliance plug knob and turn it to the left (HIGH) to release the gas, then press the ignition button to ignite it.

2. Make sure the burner is lit

3.If it is difficult to ignite, turn the appliance plug knob to the right (OFF) to turn off the gas, wait for a while, and then try igniting it again using method 1.







Adjustment of fire power and extinguishing

<Adjustment of firepower>

To adjust the firepower, turn the appliance plug knob to the left (HIGH) to increase the firepower, and to the right (OFF) to decrease the firepower.



< Fire extinguishing >

Turn the appliance plug knob to the right (OFF) until it no longer turns. Make sure the fire is extinguished.



- ご注意ください。
- 炎を小さくすると風などで消えることがありますので、ご
- 使用中は、時々正常に燃焼しているか確認してください。 消火は、器具栓ツマミを完全に右(OFF)の方向に回ら
- なくなるまで回してください。火が消えても完全に回っ
- Please he sure to clean after use.
- ①Remove the grill net and clean it (with the provided metal scrubber)
- 2 Wipe the whole area (use the provided cloth \rightarrow to burnable garbage)
- 3 Put the cover on and cleaning is complete.









outdoor chairs and tables


Storage location: Garden container warehouse







Please unlock this door and take it



Tables and chairs are available free of charge.

Please open the door next to the tablet box to use it.

Padlock number #016.

After you finish using it, please clean it and return it to its

original location.





Noiro 1 WiFi



ID Buffalo-08D0

PASS 66vvi4ydt3d5s

Noiro 2 WiFi



ID Buffalo-EE30

PASS tpyr3kjbpwym5

Nearby spot information

- Supermarket: Bondelis4-1-16 Aoshima, Miyazaki City 889-2162
- Convenience store: Lawson
 3501 Uchiumi, Miyazaki City, Miyazaki Prefecture, 889-2301
- Hot spring facility: Aoshima Sunkumar Hotel
 (day trip hot spring available)
 7408 Oryuzako, Miyazaki City, Miyazaki Prefecture 889-2164
- Gas station: Shimada Oil Noshima SS 5448-1 Uchiumi, Miyazaki City, Miyazaki Prefecture, 889-2301
- Butcher shop: Aoshima syokuniku syokutyo
 6-12-1 Aoshima, Miyazaki City, Miyazaki Prefecture 889-2162
- Seafood: Maeda Fresh Fish Store
 5523-1 Uchiumi, Miyazaki City, Miyazaki Prefecture 889-2301

Restaurant: Nichinan Suisan 6225-3 Uchiumi, Miyazaki City, Miyazaki Prefecture, 889-2301

Restaurant: Nojima Shokudo 5456 Uchiumi, Miyazaki City, Miyazaki Prefecture, 889-2301

Restaurant: Isoryori Hoshikura 6228-3 Uchiumi, Miyazaki City, Miyazaki Prefecture, 889-2301

津波避難マップ Evacuation Spot

津波が想定される地震が発生したら、速やかに高い場所へ避難してください。 津波は15分で到達します。

MASSICTION

Please move quickly to the nearest evacuation spot, when an earthquake disaster happens.

明るいうちに避難の経路を確認しておきましょう Check your evacuation route before it gets dark.



津波避難マップ Evacuation root



Others When you are in trouble

Q: The breaker tripped.

A: Please provide the breaker yourself.

Inside the storage door in front of the washing machine on the 1st floor



2nd floor, right side above the dressing room in front of the washing machine



In the event of a power outage, turn off the breaker and wait until power is restored.

Please use emergency lights.

Others When you are in trouble

Q: I got sick or injured. A: Fire department 119 Police 110

<Nighttime sudden illness>

[Night Emergency Center - Internal Medicine/Surgery]

Address: 1173 Oaza Arita, Miyazaki City (within Medical

Association Hospital) Phone: 0985-77-9915

[Miyazaki City Night Emergency Center Pediatrics]

Address: 5-30 Kitatakamatsucho, Miyazaki City (on the

premises of Miyazaki Prefectural Hospital)

Phone: 0985-29-0119

Q: I damaged tableware, furniture, etc.

A: Please be sure to contact the facility before checking out.

Q: Emergency evacuation site

A: Evacuation site in case of disaster (heavy rain/typhoon) Uchiumi Elementary School

Tsunami evacuation Please check the emergency evacuation map in advance.

If you have any questions during your stay, please contact noiro's LINE account. LINE ID search @627mahvm or ↓Add QR



When checking out

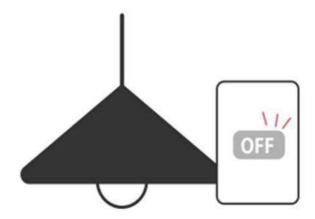
Wallet/Mobile/Charger do you have all your belongings with you.

Have you turned off the electricity and gas?

Did you separate the garbage and throw it away?

We look forward to seeing you again.

About checkout



No check-out procedure is required.

When leaving the room, please turn off the lights and appliances in the building and lock the door.





889-2301
4950-1 Nishimata, Uchiumi, Miyazaki City,
Miyazaki Prefecture
[Noiro noshima]